

Aviat Networks (NASDAQ: AVNW)

August 2021

Forward-Looking Statements

The information contained in this presentation includes forward-looking statements within the meaning of the Private Securities Litigation Reform Act of 1995, Section 21E of the Securities Exchange Act and Section 27A of the Securities Act, including expectations regarding our results for the fiscal 2021 fourth quarter and twelve-month periods. All statements, trend analyses and other information contained herein about the markets for the services and products of Aviat Networks, Inc. and trends in revenue, as well as other statements identified by the use of forward-looking terminology, including "anticipate," "believe," "plan," "estimate," "expect," "goal," "will," "see," "continue," "delivering," "view," and "intend," or the negative of these terms or other similar expressions, constitute forward-looking statements. These forward-looking statements are based on estimates reflecting the current beliefs of the senior management of Aviat Networks, Inc. These forward-looking statements involve a number of risks and uncertainties that could cause actual results to differ materially from those suggested by the forward-looking statements.

For more information regarding the risks and uncertainties for our business, see "Risk Factors" in our most recent Form 10-K filed with the U.S. Securities and Exchange Commission ("SEC"), as well as other reports filed by Aviat Networks, Inc. with the SEC from time to time. Aviat Networks, Inc. undertakes no obligation to update publicly any forward-looking statement for any reason, except as required by law, even as new information becomes available or other events occur in the future.

Aviat Networks Company Profile

OVERVIEW

- Aviat Networks is a leading pureplay wireless microwave transport equipment, software and services provider
 - US Headquarters (Austin, TX)
 - Global Customer Base (3000+ customers)
 - Global Manufacturing Capabilities
 - Leading Technology (200+ patents)
 - Strong Position with Global Service Providers and Private Network Operators
- End-to-End Wireless Transport Solutions Portfolio





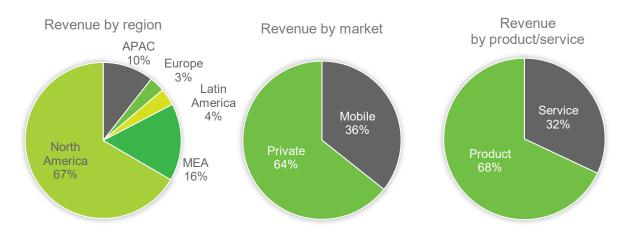




Radios, Routers, Software, Services

- Points of excellence
 - Lowest Total Cost of Ownership
 - Mission Critical Solutions Leader
 - Unrivaled Microwave Expertise
 - Unique and Compelling Innovations

REVENUE SUMMARY



GLOBAL PRESENCE, SERVICE & SUPPORT



Business Financial Summary

KEY STATISTICS				
Trading Symbol	AVNW			
Shares outstanding	~11.2 million			
Stock Price	\$39.23*			
Market Cap	~\$438 million*			
Headquarters	Austin, Texas			
# of Employees	~660			
52 Week High/Low	\$43.76 / \$9.25**			

^{*}As of 8/24/2021

KEY FINANCIAL METRICS LTM				
REVENUE	\$274.9M			
Adinated EDITDA*	622.0M			
Adjusted EBITDA*	\$32.8M			
Cash	\$47.9M			
	AA AN			
Debt	\$0.0M			
Operating Cash Flow	\$17.3M			

^{*}Adjusted EBITDA is defined as GAAP net income before interest, taxes, depreciation, amortization and non-GAAP items (e.g., share-based compensation, restructuring charges, etc.).

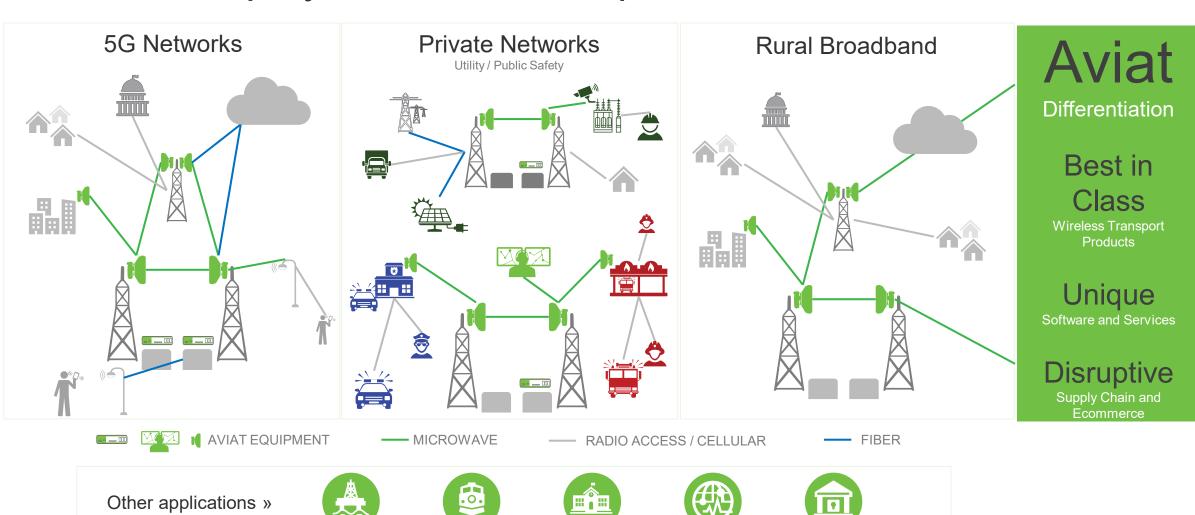
Strong Balance Sheet... Consistent Performance Drives Cash

^{**} Reflects 2 for 1 Stock split effected April 2021

Aviat – Pureplay Wireless Transport Solutions

OIL/GAS/OFFSHORE

TRANSPORTATION



Aviat Differentiation is Aligned with 5G, Private Networks and Rural Broadband

SCHOOL/ENTERPRISE

HIGH FREQUENCY TRADING

Recent Wins

Dish Network Corporation

High capacity 5G wireless transport



5G Networks

Safaricom

5G transport



Globe

Extension of contract » 2024



Private Networks

Virginia State Police

Complete network



Rural Broadband

Nextlink Internet

High-speed wireless backhaul



LTD Broadband

Middle mile & fiber redundancy

₹LTD Broadband

100+ new rural broadband accounts via Aviat Store since FY20

Key Customer Wins Validate Aviat's Differentiated Wireless Transport Solutions

Aviat's Investment Thesis

Tremendous Market Opportunity

- 5G, Critical Communications, Rural Broadband, Emerging Economies Underpin Demand
- 6% Share in a \$3B Market, Significant Opportunity for Growth

Well Positioned to Capture Growth

- Strong Incumbency to Grow with Installed Base
- Compelling Value Proposition to Capture New Accounts (Tier 2 / ISP) and expand reach with reseller arrangement

Highly Differentiated Solutions

- Innovative products and Services for Lower Total Cost of Ownership
- Software & Services to Simplify Wireless Transport Lifecycle
- Expanding E-commerce and Supply Chain Capabilities to Disrupt Goto-Market Models

Rural Broadband Opportunity

"There are up to 42 million Americans for whom this essential network is not available, and millions more for whom it is available but unaffordable." Brookings Institute

\$96B+ in Available Funding

\$1.5B

\$20B Rural Digital Opportunity Fund (RDOF)

> \$9B 5G Fund for Rural America

\$65B*
Broadband Funding in \$1.2T Bipartisan
Infrastructure Framework

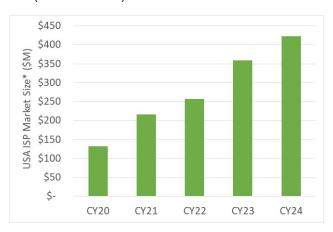
\$635M USDA Reconnect Program

* proposed

Wireless Transport is the Solution

Wireless transport is ideal for rural communities and is lower cost, more reliable, and faster to deploy than fiber

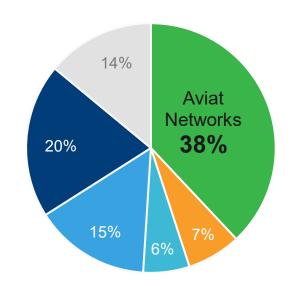
\$423M TAM in USA rural broadband segment by 2024 (34% CAGR)



Source: Sky Light Research, 2021

Aviat is #1 in USA Rural Broadband Transport

38% share of demand in wireless transport for NA ISP segment in Q4, FY21 (up from 13% share of demand in Q1 FY21)



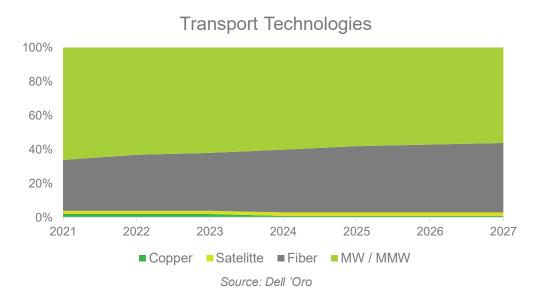
Source: FCC filings new links Q2 2021, ISP segment

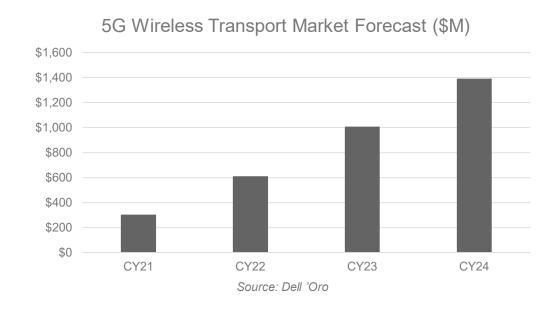
Large Investments to Bridge the Digital Divide Create Opportunities for Wireless Transport AVIAT IS #1 IN WIRELESS TRANSPORT FOR THIS SEGMENT IN USA

Aviat's Large and Growing 5G Opportunity

Wireless transport accounts for 60% of global cellular transport links from 2021 through 2027

Modest growth in overall wireless transport with significant 5G market growth rates (41% CAGR)

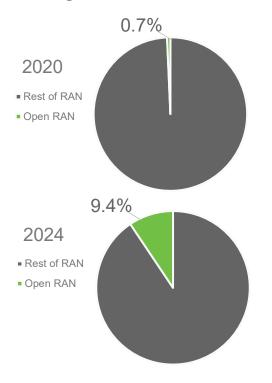




The Demand for Wireless Transport is Strong with a Growing Addressable Market

Driven by 5G

OpenRAN is becoming a global commercial reality



OpenRAN is a rapidly growing architecture for 5G

Allows operators to select best transport solution, and avoid getting "locked-in" to bundled deals



When Networks Go OpenRAN, Aviat Wins! (as Evidenced with DISH)

Well Positioned in Growing 5G and Rural Broadband Markets

Best in Class Wireless Transport Products

- Industry's highest capacity, highest power radios on the market for lowest TCO
- · First to integrate microwave and IP/MPLS routing
- Unique multi-band solution for 5G

Unique Software (SaaS) and Services

- Industry's only interference monitoring software for microwave
- Full turnkey services including network operations center (NOC)
- Network operations automation with ProVision Plus, Aviat Design

Disruptive Delivery and Supply Chain Offerings

- · E-commerce go to market model with Aviat Store
- US and Intl. manufacturing, industry best lead times



Aviat is Highly Differentiated, Lowest TCO for 5G and Rural Broadband
Applications

Aviat: The Leader in Private Networks Wireless Transport

Why we win

Growth Drivers

ARPA Funding

(\$350B for US States' water, sewer and broadband infrastructure). States upgrading their public safety communications to broadband

Growth in Private LTE and Industrial IoT (\$16B for Private LTE by 2025)

Growing Complexity,
Vendor Outsourcing
Share of Wallet Opportunity

Segments We Address

Gas Water Electric Utilities





Public Safety and Security



Aviat Leadership

Mission Critical Product Differentiation

- Highest Power Radios
- IP/MPLS Integration
- Software Innovations

Strong Global Partners In Security & Defense





Differentiated Services Offering: Design, Install, Support, Managed Services incl. NOC

Source: ABI Research

Aviat - A Differentiated TCO Value Proposition for Private Networks

Aviat – A Highly Differentiated Offering Innovations in Products, Software & Services, & Supply Chain

	WIRELESS TRANSPORT PRODUCTS Ex: MULTI-BAND SOFTWARE & SERVICES Ex: FREQUENCY ASSURANCE SOFTWARE (FAS)		SUPPLY CHAIN & DELIVERY Ex: AVIAT STORE	
Unique Attribute	Industry's only single box multi- band solution, integrated design solution	Industry's only expert system for interference monitoring and analysis	Disintermediation of complex distribution / channel market	
Demand Driver Global 5G rollouts		WiFi 6e in USA; lax spectrum regulation worldwide	5G; rural broadband	
Customers / Market 5G networks globally; countries with high spectrum costs		Mobile operators and private networks in US; customers globally with interference concerns	Mobile operators and private networks; customers that buy from channel today	
Competitor Offering	3 boxes, complex design solution	More network downtime	Channel / distribution	
Customer Benefit	Lowest OPEX	More reliability / uptime	Lower cost, simpler experience	

Innovations Solve Customers' Economic, Reliability and Supply Chain Challenges

Innovative SaaS Cloud-Based Platform

AVIATCLOUD

Secure Hosted Software and Services (www.aviatcloud.com)

	AVIAT EDUCATE*	AVIAT DESIGN	AVIAT STORE*	AVIAT MY ORDERS	AVIAT CARE*	AVIAT MANAGED SERVICES*
Capability	Online & in-person training & certifications	Cloud-based path design application	E-commerce	Determine order status & shipping info	SW Licensing, TAC, repair/return, documentation training, e-learning, certification	Network monitoring Managed services Interference monitoring and resolution
Benefits	Keep your staff current with MW with the format that's right for you	Simple, easy design Advanced features Free to use	Simplified purchasing Fast deliveries	Eliminate waiting on emails & calls	Portal to Aviat Service and Support	Lower cost network operations Self-service management tools Better network reliability and performance
Competitor Offering	Limited offering	None – use 3rd party tools	Channel / direct sales	None	Complex tools. Inferior service and support	None

^{*} Denotes Revenue services

Simplify Wireless Transport and Lower TCO for 5G, Public Safety, and Rural Broadband

Competitive Positioning: Why We Will Win Versus...

Specialists »	Aviat Advantage	Competitor Implication	
Products	Modular radio platform. Full portfolio of radios and routers. Better RF performance, Multi-Band	Highly leveraged in chipsets, products designed for cost – difficult to create new product variants quickly, and unable to invest in routing and other products. Higher TCO	
Software and services	Turnkey services portfolio. Software innovations targeted at lowering microwave TCO like AviatCloud, FAS, MPLS	Product only. Makes it difficult to compete in private networks. Lack of investment in software	
Supply chain	Aviat has core competence vs specialists. Fast deliveries, disruptive models like Aviat Store	Lack of modularity limits supply chain flexibility. Unable to create new business models or react to Aviat innovations. Longer lead times	
Generalists »	Aviat Advantage	Competitor Implication	
Products	Differentiated radio products. Better RF performance, Multi-Band	Microwave not a core competence / focus. Less responsive and agile in bringing radio solutions to market	
Software and services	Software innovations targeted at lowering microwave TCO like AviatCloud, FAS	Lack a focus on dedicated software solutions for transport networks	
Supply chain	Aviat has core competence vs generalists. Fast deliveries, disruptive models like Aviat Store	Microwave supply chain not a priority vs RAN. Cannot react to Aviat innovations. Longer lead times	

Bottom line: Aviat Provides More Innovation, Lower TCO, Better Value Than our Competitors

Fourth Fiscal Quarter 2021 Financial Highlights and Historical Performance

Fourth Fiscal Quarter 2021 & FY21 Non-GAAP Financial Highlights

Continued to Demonstrate Consistency and Improvements in Performance

Laser Focused on: Increasing Revenue, Capturing Aviat's Differentiation, Driving Out Costs, and Increasing Overall Shareholder Value

Year-Over-Year Comparison				
(\$'s in millions)	Q4 FY21 Actual	Q4 FY20 Actual		
Revenue	\$71.7	\$62.7		
Gross Margin %	36.2%	34.9%		
Operating Expenses	\$20.4	\$17.5		
Operating Income	\$5.6	\$4.4		
Adjusted EBITDA	\$7.0	\$5.5		
Adjusted EBITDA Margin	9.7%	8.8%		

Fiscal Year Comparison				
(\$'s in millions)	FY21 Actual	FY20 Actual		
Revenue	\$274.9	\$238.6		
Gross Margin %	37.5%	35.6%		
Operating Expenses	\$75.6	\$75.8		
Operating Income	\$27.4	\$9.1		
Adjusted EBITDA	\$32.8	\$13.5		
Adjusted EBITDA Margin	11.9%	5.7%		

- Total Q4 Fiscal 2021 Revenue of \$71.7 Million, Up 14% Year-Over-Year.
- Q4 Fiscal 2021 Adjusted EBITDA of \$7.0 Million, Up \$1.5M Year-Over-Year.
- Q4 Fiscal 2021 Adjusted EBITDA Margin of 9.7%
- Recognized Continued Benefits from Cost Savings and Restructuring Initiatives while Reinvesting in Growth Related Activities

Balance Sheet Highlights

\$47.9 Million Net Cash, +\$2.1 Million from prior sequential quarter

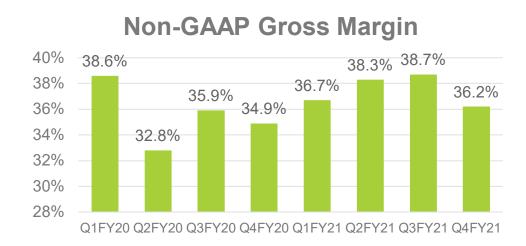
No loan outstanding at quarter end

18

(\$'s in millions, except for DSO, DPO and Turns)	Q4 FY21 Actual	Q3 FY21 Actual	Q2 FY21 Actual	Q1 FY21 Actual	Q4 FY20 Actual
Cash and Cash Equivalents	\$47.9	\$45.8	\$43.0	\$36.2	\$41.6
Third-Party Debt	\$0.0	\$0.0	\$0.0	\$0.0	\$9.0
Net Cash	\$47.9	\$45.8	\$43.0	\$36.2	\$32.6
Accounts Receivable	\$48.1	\$47.6	\$49.5	\$45.0	\$44.7
DSO's	61	65	64	62	65
DSO's with Unbilled	110	117	105	105	106
Accounts Payable	\$33.2	\$37.2	\$37.6	\$31.7	\$32.0
DPO's	66	83	79	69	71
Inventory	\$24.9	\$23.1	\$18.8	\$15.7	\$15.2
Turns	7.4	7.0	9.3	10.7	10.7

Historical Performance





(\$'s million) Non-GAAP Operating Expenses

19

















WWW.AVIATNETWORKS.COM